

## PERIYAR ARTS COLLEGE, CUDDALORE





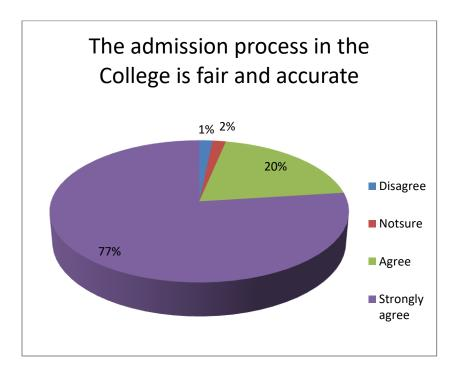
## PARENTS FEEDBACK 2020-2021- ANALYSIS

## **QUESTIONNAIRE**

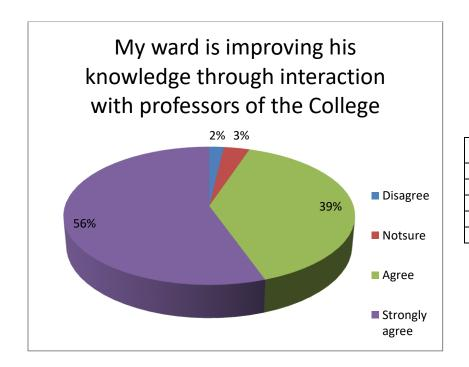
2 - not sure, 1 -disagree, 0 -strongly disagree)

Syl	labus, Teaching, Learning and Evaluation:	4	3	2	1	0
1.	The admission process in the College is fair and accurate.					
2.	My ward is improving his knowledge through interaction with professors of the College.					
3.	The discipline in the College is good.					
4.	The atmosphere in the College is conducive for learning.					
5.	The Infrastructure facilities like Library, Computer Labs, Canteen and other campus facilities are more satisfied					
6.	The College information is accessible to all.					
7.	There is a positive change in the behavior of my ward after joining the College.					
8.	The quality of Academic Resources namely teachers, course material, etc., are highly satisfied.					
9.	The curriculum of the course is well designed and promotes learning experience of the students.					
10.	Employability is given focus in the curriculum design.					
11.	The courses are more relevant to the latest technology.					
12.	More encouragement is given to students for participation in various Co-curricular activities.					
13.	The treatment of the students by the faculty in teaching and evaluation is non-discriminatory and fair.					
14.	The College Employees are very Cooperative.					
15.	The overall Personality Development of your ward during the degree course is up to the mark .					

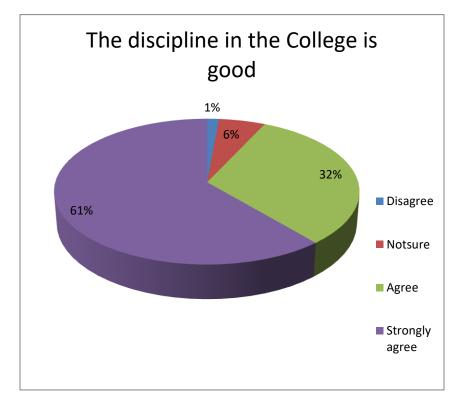
Any other comments:



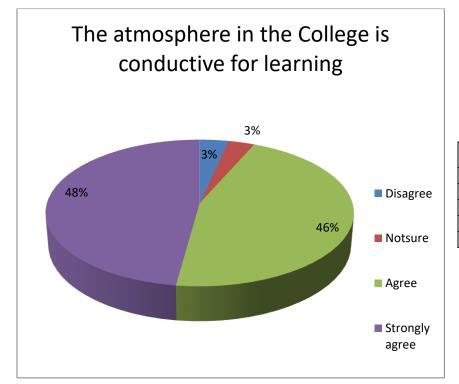
	Percent
Disagree	1.4
Not sure	1.9
Agree	19.7
Strongly agree	77
Total	100



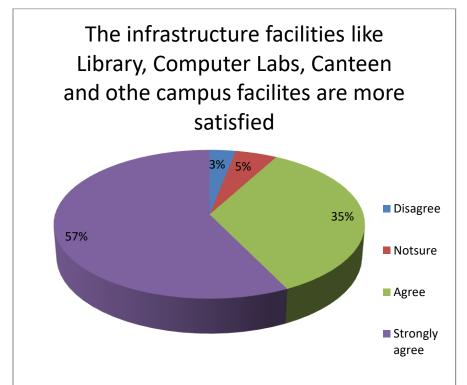
	Percent
Disagree	1.8
Not sure	3.3
Agree	39.3
Strongly agree	55.6
Total	100



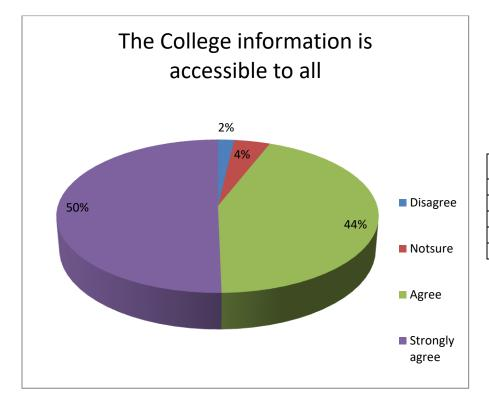
	Percent
Disagree	1.3
Not sure	5.8
Agree	31.8
Strongly agree	61.1
Total	100



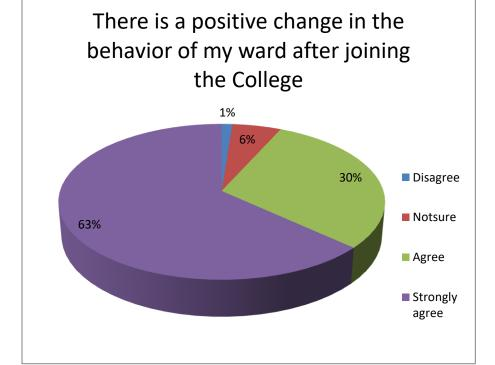
	Percent
Disagree	3.4
Not sure	3.2
Agree	45.6
Strongly agree	47.8
Total	100



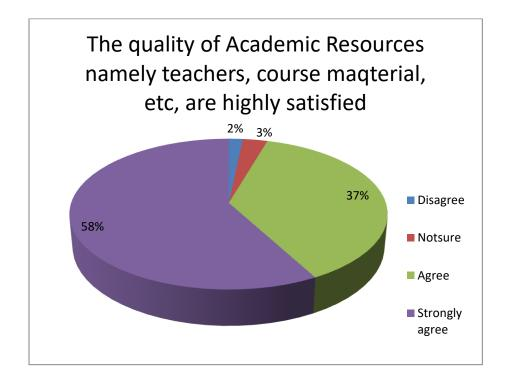
	Percent
Disagree	3.1
Not sure	4.9
Agree	34.7
Strongly agree	57.3
Total	100



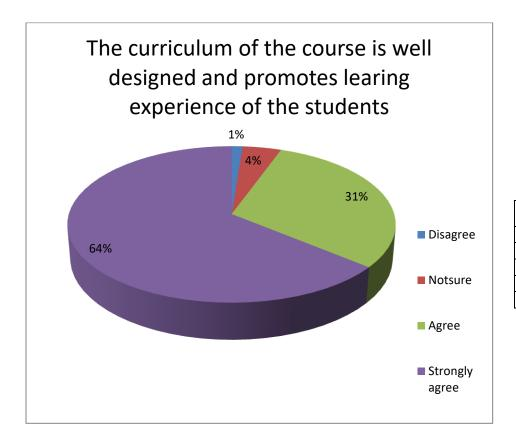
	Percent
Disagree	1.9
Not sure	4.1
Agree	43.7
Strongly agree	50.3
Total	100



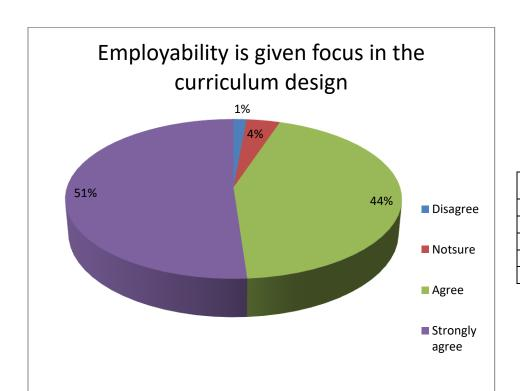
	Percent
Disagree	1.1
Not sure	5.7
Agree	30
Strongly agree	63.2
Total	100



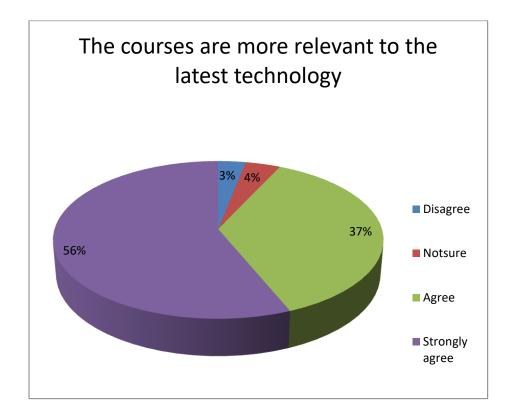
	Percent
Disagree	1.9
Not sure	2.9
Agree	37.3
Strongly agree	57.9
Total	100



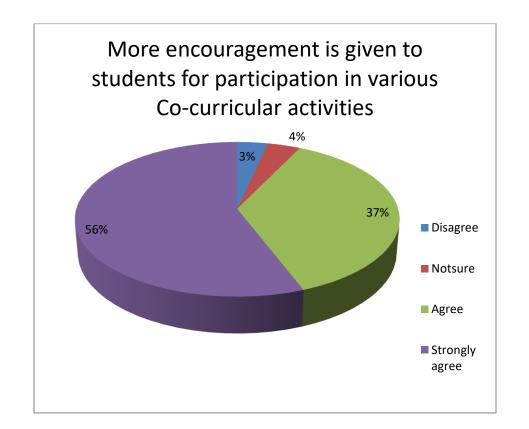
	Percent
Disagree	1.2
Not sure	4.1
Agree	30.6
Strongly agree	64.1
Total	100



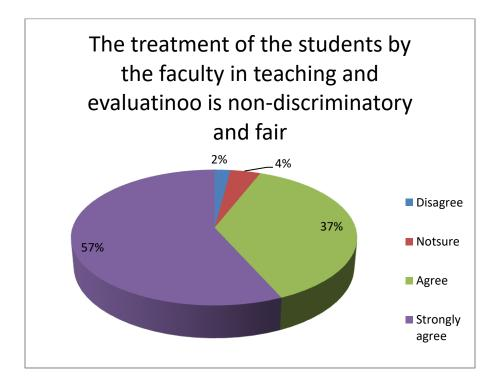
	Percent
Diograp	1.4
Disagree	
Not sure	3.7
Agree	43.8
Strongly agree	51.1
Total	100



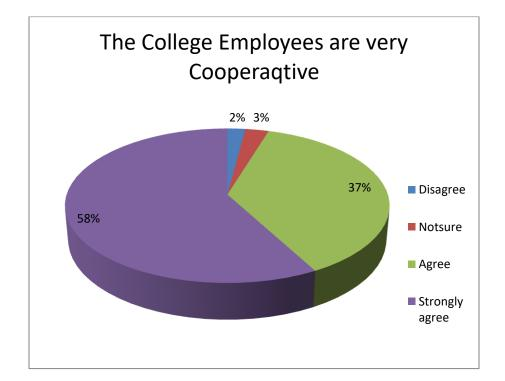
	Percent
Disagree	3.1
Not sure	3.9
Agree	36.8
Strongly agree	56.2
Total	100



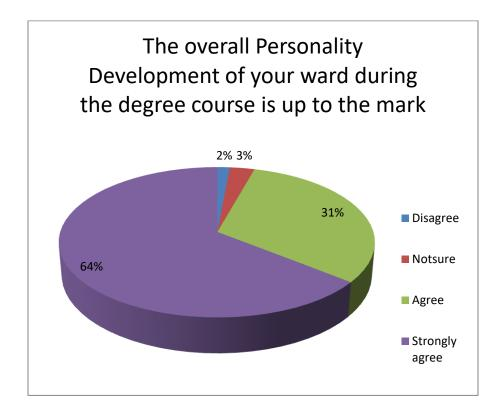
	Percent
Disagree	3.4
Not sure	3.7
Agree	37
Strongly agree	55.9
Total	100



	Percent
Disagree	2.1
Not sure	3.9
Agree	37.3
Strongly agree	56.7
Total	100



	Percent
Disagree	2.1
Not sure	2.7
Agree	37.4
Strongly agree	57.9
Total	100



	Percent
Disagree	1.7
Not Sure	2.9
Agree	31.1
Strongly agree	64.3
Total	100

64 Percent of Parents Strongly Agree the statements. 31 percentage of Parents Agree the statements. 2 percentage of students Disagree the statements. As a result, it is concluded that Parents are with high level of satisfaction with the College.