

## PERIYAR ARTS COLLEGE, CUDDALORE INTERNAL QUALITY ASSURANCE CELL



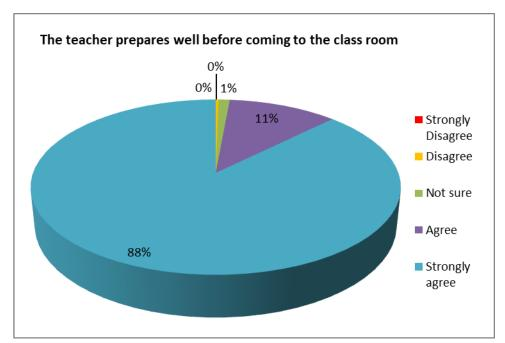
## STUDENTS FEEDBACK 2021-2022-ANALYSIS

## **QUESTIONNAIRE**

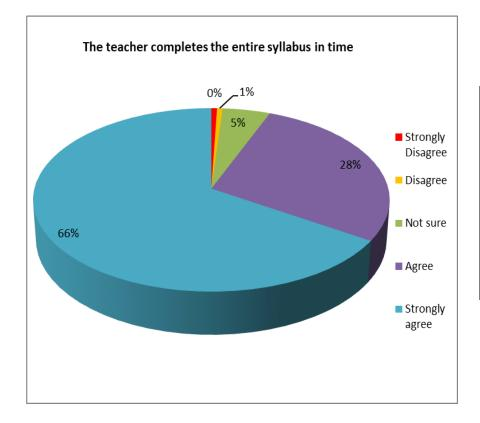
Directions:For each item please indicate your level of satisfaction with the following statement by choosing ☑ a score between 0 and 4.( 4 – strongly agree, 3 - agree, 2 – not sure, 1 – disagree, 0 – strongly disagree)

Description	4	3	2	1	0
1. The teacher prepares well before coming to the class room.					
2. The teacher completes the entire syllabus in time.					
3. The teacher communicates clearly and inspires me by his teaching.					
4. The teacher encourages participation and discussion in class.					
<ol><li>The teacher motivates the students to ask questions and clear the doubts of students.</li></ol>					
6. The teacher uses modern teaching-learning aids in his/her lecture.					
7. Periodical thought-provoking assignments are givento students as per schedule.					
8. The teacher is regular and punctual in the class.					
<ol> <li>The teacher promotes creative/critical/analytical thinking and independent study habits among students</li> </ol>					
10. The teacher's attitude towards the students is friendly &helpful.					
11. The teacher is available and accessible in the Department.					
12. The evaluation process is fair and unbiased.					
13. Regular and timely feedback is given on our performance.					
14. Sufficient numberof prescribed books are available in the Library.					
15. I have learnt and understood the subject material/s in this course.					

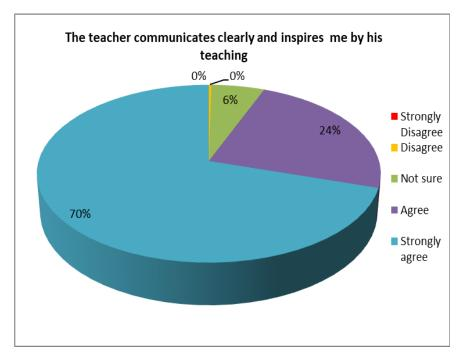
Any other Suggestions for the improvement of the teaching, learning and evaluation:



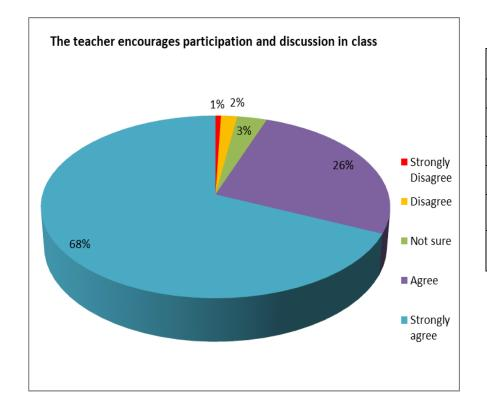
	Percent
Strongly Disagree	0
Disagree	0.2
Not sure	1.1
Agree	11.1
Strongly agree	87.6
Total	100



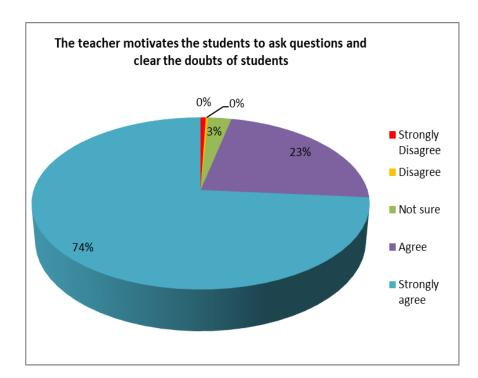
	Percent
Strongly Disagree	0.4
Disagree	0.8
Not sure	4.9
Agree	28.1
Strongly agree	65.8
Total	100



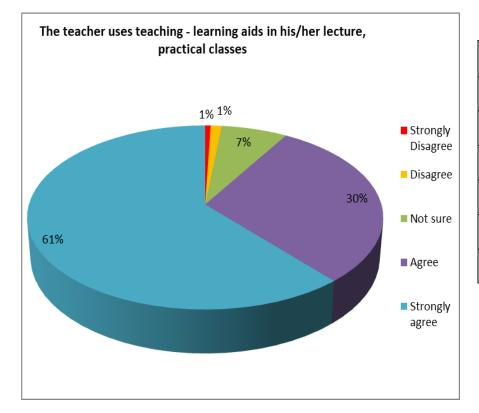
	Percent
Strongly Disagree	0
Disagree	0.3
Not sure	5.7
Agree	23.8
Strongly agree	70.2
Total	100



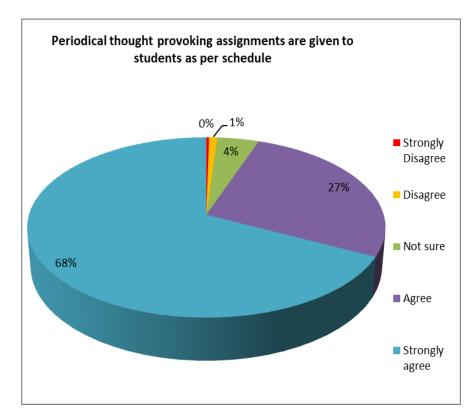
	Percent
Strongly Disagree	0.6
Disagree	1.7
Not sure	3.2
Agree	26.4
Strongly agree	68.1
Total	100



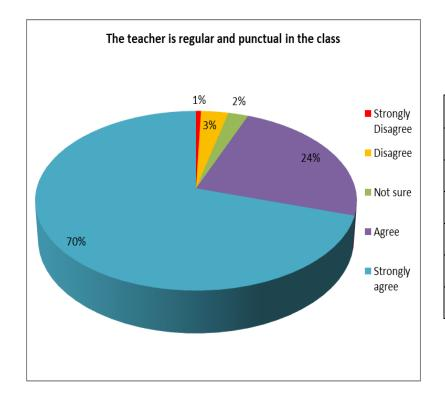
	Percent
Strongly Disagree	0.4
Disagree	0.3
Not sure	2.8
Agree	22.9
Strongly agree	73.6
Total	100



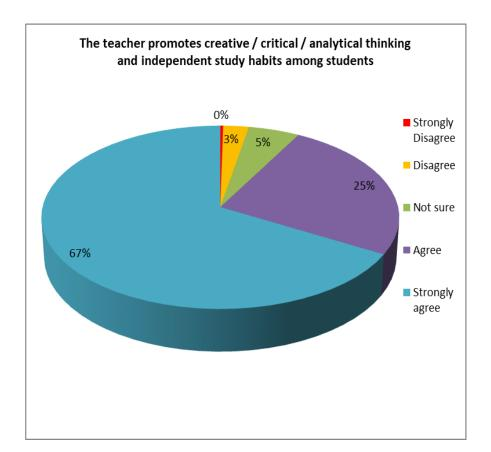
	Percent
Strongly Disagree	0.6
Disagree	1.1
Not sure	6.9
Agree	30.1
Strongly agree	61.3
Total	100



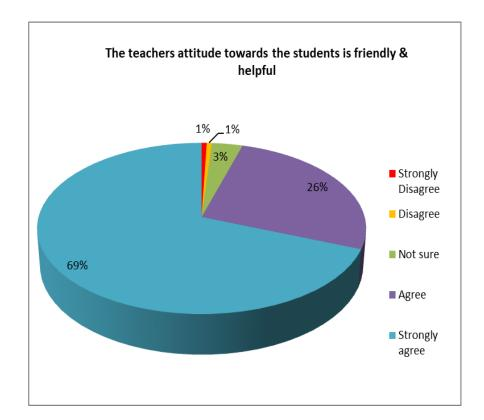
	Percent
Strongly Disagree	0.3
Disagree	0.9
Not sure	4.3
Agree	26.9
Strongly agree	67.6
Total	100



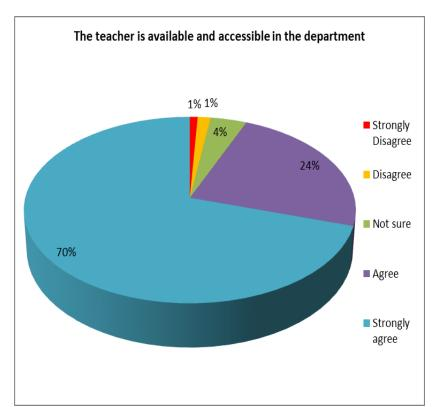
	Percent
Strongly Disagree	0.6
Disagree	3.2
Not sure	2.3
Agree	23.8
Strongly agree	70.1
Total	100



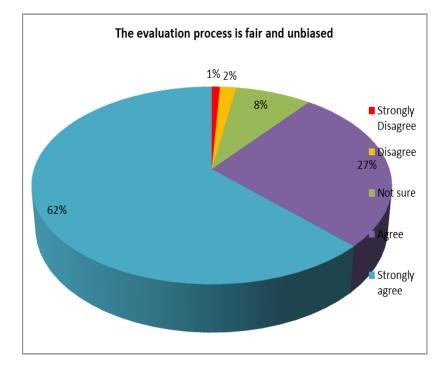
	Percent
Strongly Disagree	0.3
Disagree	2.6
Not sure	5.2
Agree	25.2
Strongly agree	66.7
Total	100



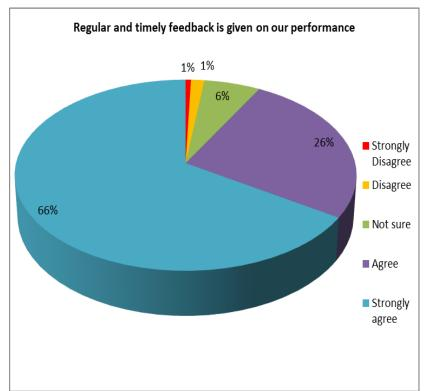
	Percent
Strongly Disagree	0.6
Disagree	0.6
Not sure	3.4
Agree	26.4
Strongly agree	69
Total	100



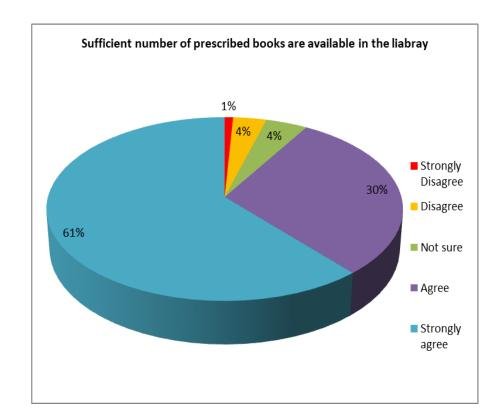
	Percent
Strongly Disagree	0.9
Disagree	1.4
Not sure	4
Agree	23.6
Strongly agree	70.1
Total	100



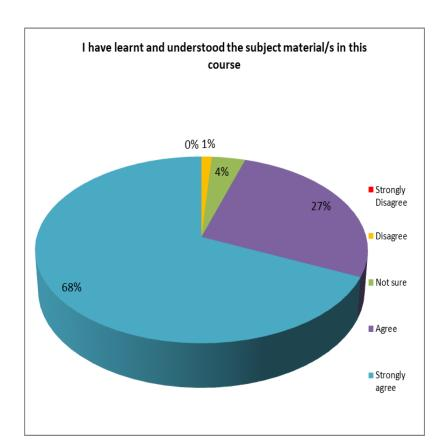
	Percent
Strongly Disagree	0.9
Disagree	1.7
Not sure	8
Agree	26.9
Strongly agree	62.5
Total	100



	Percent
Strongly Disagree	0.6
Disagree	1.4
Not sure	6
Agree	26.1
Strongly agree	65.9
Total	100



	Percent
Strongly Disagree	0.9
Disagree	3.6
Not sure	4.1
Agree	30.1
Strongly agree	61.3
Total	100



Percent	
0	
1.1	
3.7	
26.9	
68.3	
100	